

Hangcha Europe GmbH

Mariechen-Graulich-Straße 12a, 65439 Flörsheim am Main, Germany

Administration Tel: 0049-61453769188 E-mail: admin@hangchaeurope.com

Sales Management Thomas Dittrich Mob: 0049-16096548808 E-mail:thomas.dittrich@hangchaeurope.com

Technical Support Thomas Pannke Mob: 0049-01759284213 E-mail: thomas.pannke@hangchaeurope.com

www.hangchaeurope.com









Instagram

Folgen Sie uns auf Folgen Sie uns auf Folgen Sie uns auf Facebook

"Hangcha Forklift" App herunterladen

IS09001:2015

IS014001:2015 HANGCHA Group Co., LTD behält sich das Recht vor, Änderungen bezgl. Farbe, Spezifikationen, Ausstattung und sonsstige Details, dierer Bröschüre ohne Vorankündigung vorzunehemn.

Fahrzeugfarben können von den Farben in dieser Brochure abweichen.







XH SERIES

HIGH-VOLTAGE LITHIUM BATTERY FORKLIFT

With capacity of 28,000 to 35,000kg



XH SERIES HIGH-VOLTAGE LITHIUM BATTERY FORKLIFT

Your reliable, powerful and connected working machine.

Independently developed by Hangcha on the basis of decades of deep understanding of electric forklifts and internal combustion forklifts, XH series high-voltage counterweight lithium battery forklifts are a new series of high-voltage counterweight lithium battery forklifts that first use a new energy vehicle voltage platform and represent a breakthrough over the traditional design concept. Representing a redefinition of electric forklifts in terms of efficiency, power, reliability, etc.,

XH series forklift models have performance and operating condition completely superseding that of the internal combustion forklifts.



FASTER EFFICIENCY

Through disruptive battery and fast charging technology, the charging time is greatly shortened.

Fast charging makes it possible for the whole vehicle to work continuously, shortening the waiting time and greatly improving efficiency.





HANGCHA provides Li-ion battery (LiFePO4) with 6 years or 12000 hours warranty.

HIGH-VOLTAGE

282kWh



attery capacity

FOR YOUR BUSINESS

A PERFECT COMBINATION

With the inherited exterior design of X series internal combustion forklifts and a smooth and sturdy profile, the whole vehicle is stylish, sturdy and powerful, showing modern industrial aesthetics.





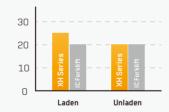
ADVANCEMENT

A high-torque permanent magnet synchronous motor provides strong power for the vehicle with performance indicators benchmarked against that of internal combustion forklifts.

Travel speed (km/h)



Max. gradeability(%)







- A 618V high-voltage platform with low system loss, a standard chilled water tank for heavy-duty truck to achieve good heat dissipation.
- With motor, electric control and battery adopting liquid-cooling heat dissipation, the forklift can absolutely carry out long-time and high-intensity operations as internal combustion forklifts.



The vehicle has independently developed VCU program along with PDU+MCU+BMS+DC/DC to form a reliable and efficient drive system with flexible function configuration.





- Both the battery and junction box have MSD(Manual Service Disconnect) maintenance switches to enable one-click power-down and safer maintenance.
- The high-voltage lithium battery is equipped with an automatic fire extinguisher for the standard configuration. The vehicle is equipped with a pipe network automatic fire extinguisher for the standard configuration.









- The electrical system has high-voltage interlocking, insulation monitoring and potential balancing functions to offer vehicle-grade safety.
- Key structural parts have been verified highly reliable by the market for many years while being used by internal combustion forklifts.



- The overturnable cab and electric tipping cylinder make tipping easier and more labor-saving.
- The wide-opened hood and removable cover better facilitate repair and maintenance of electrical components.

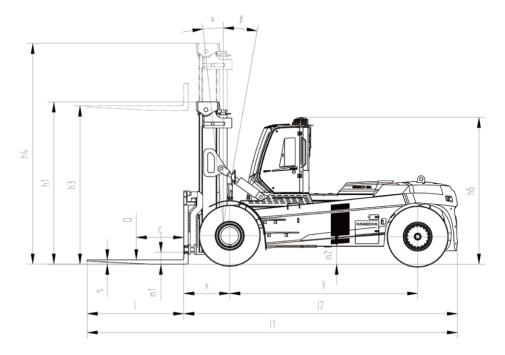


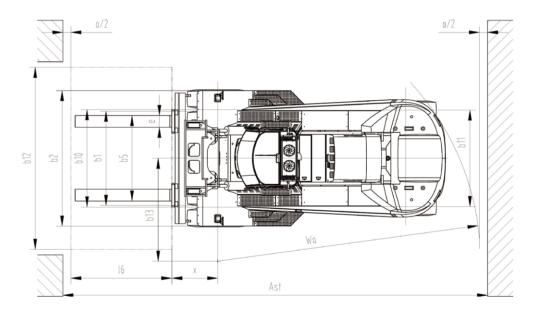




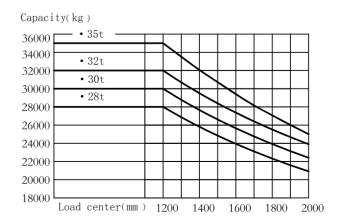
Technical Data

	1.1	Manufacturer			ΗΔΝΩCΗΔ ΩΕ	ROUP CO.,LTD.	
	1.2	Manufacturer's type designation		CPD280-XHJG	CPD300-XHJG	CPD320-XHJG	CPD350-XHJG
6	1.3	Drive: electric (battery or mains), diesel, petrol, fuel gas		Electric	Electric	Electric	Electric
Distinguishing mark	1.4	Operator type: hand, pedestrian, standing, seated, order-picker		Seated	Seated	Seated	Seated
ngui	1.5		O (ka)	28000	30000	32000	35000
isti	1.6	Rated capacity/rated load Load centre distance	Q (kg)	1200	1200	1200	1200
_	1.8		c (mm)	1160	1160	1160	
	1.9	Load distance, centre of drive axle to fork	x (mm)	4750	4750	4750	1180
		Wheelbase Service Weight	y (mm)				4750
Weight	2.1	Service Weight	kg	42400 58500/11900	44100	45200	48000
Wei	2.2	Axle loading, laden front/rear	kg	-	61800/12300	64400/12800	69000/14000
	2.3	Axle loading, unladen front/rear	kg	20800/21600	21700/22400	22300/22900	23700/24300
w	3.1	Tyres: solid rubber, superelastic, pneumatic, polyurethane		Pneumatic	Pneumatic	Pneumatic	Pneumatic
assi;	3.2	Tyre size, front		16.00-25-32PR	16.00-25-32PR	16.00-25-32PR	16.00-25-36PR
lyres, chassis	3.3	Tyre size, rear		16.00-25-32PR	16.00-25-32PR	16.00-25-32PR	16.00-25-36PR
yres	3.5	Wheels, number front / rear (x = driven wheels)		4/2	4/2	4/2	4/2
F	3.6	Tread, front	b10 (mm)	2462	2462	2462	2462
	3.7	Tread, rear	b11 (mm)	2440	2440	2440	2440
	4.1	Tilt of mast/fork carriage forward/backward	α/β(°)	6/10	6/10	6/10	6/10
	4.2	Height, mast lowered	h1 (mm)	4100	4100	4100	4100
	4.3	Free lift	h2 (mm)	110	110	110	110
	4.4	Lift	h3 (mm)	4000	4000	4000	4000
	4.5	Height, mast extended	h4 (mm)	6045	6045	6045	6045
	4.7	Height of overhead guard (cabin)	he (mm)	3710	3710	3710	3710
	4.8	Seat height/stand height	h7 (mm)	2420	2420	2420	2420
	4.12	Coupling height	h10 (mm)	740	740	740	740
sions	4.19	Overall length	I1 (mm)	9350	9350	9350	9370
Dimensions	4.20	Length to face of forks	12 (mm)	6910	6910	6910	6930
ä	4.21	Overall width	b2 (mm)	3420	3420	3420	3420
	4.22	Fork dimensions	s/e/I(mm)	110/300/2440	110/300/2440	110/300/2440	125/300/2440
	4.24	Fork-carriage width	рз (mm)	3300	3300	3300	3300
	4.25	Distance between fork-arms	b5 (mm)	1000-3000	1000-3000	1000-3000	1000-3000
	4.31	Ground clearance, laden, below mast	m1 (mm)	300	300	300	300
	4.32	Ground clearance, centre of wheelbase	m2 (mm)	450	450	450	450
	4.34.1	Aisle width for load length 2400mm	Ast (mm)	10360	10360	10360	10380
	4.35	Turning radius	Wa (mm)	6600	6600	6600	6600
	4.36	Internal turning radius	b13 (mm)	880	880	880	880
	5.1	Travel speed, laden/unladen	km/h	24/26	24/26	24/26	24/26
	5.2	Lift speed, laden/unladen	m/s	0.30/0.34	0.28/0.32	0.28/0.32	0.26/0.30
90	5.3	Lowering speed, laden/unladen	m/s	0.47/0.33	0.47/0.33	0.47/0.33	0.47/0.33
formance data	5.6	Max. Drawbar pull, laden/unladen	N	150000	150000	150000	150000
	5.8	Max. gradeability, laden/unladen	%	20/25	20/25	20/25	20/25
<u>a</u>	5.9	Acceleration time, laden/unladen (0-10m)	s	5.0/4.3	5.0/4.3	5.2/4.5	5.2/4.5
	5.10	Service brake			Wet disc brake	e system(WDB)	
		Parking brake		Spring Applied, Hydraulic release multidisc brake(SAHR)			
	6.1	Drive motor rating S9 60 min Rated/Peak	kW	196/260	196/260	196/260	196/260
aj:	6.2	Lift motor rating at S9 15% Rated/Peak	kW	2x85/125	2x85/125	2x85/125	2x85/125
Electric drivetrain	6.4	Battery Capacity	kWh / Ah	282/456	282/456	282/456	282/456
표분	0.4	Nominal Voltage	V	618	618	618	618
	6.5	Battery weight	kg	2600	2600	2600	2600
	10.1	Operating pressure for attachments	MPa	16	16	16	16
Addition data	10.2	Oil volume for attachments	I/min	120	120	120	120
Addi	10.3	Hydraulic Tank - capacity (drain & refill)	liter	610	610	610	610
	10.7	Sound pressure level at the driver's seat	dB (A)	70	70	70	70
		1					





Ast=I6+Wa+x+a I6: load length a:Clearance(200mm)



28-32t Mast Specification:(Pneumatic)

Туре	Model	Max. fork height	Overall height		Tilt range	Tilt range Capacity		
			Lowered	Extended	FWD/RWD	Load capacity at 1200mm		
		mm	mm	mm	(°)	28t	30t	32t
	GXR280/320M360	3600	3900	5690	6/10	28000	30000	32000
	GXR280/320M400	4000	4100	6090	6/10	28000	30000	32000
	GXR280/320M430	4300	4250	6390	6/10	28000	30000	32000
st	GXR280/320M450	4500	4350	6590	6/10	28000	30000	32000
iew ma	GXR280/320M480	4800	4500	6890	6/10	28000	30000	32000
Wide view mast	GXR280/320M500	5000	4650	7140	6/10	28000	30000	32000
	GXR280/320M550	5500	4900	7640	3/6	26500	28500	30500
	GXR280/320M600	6000	5200	8190	3/6	25000	27000	29000
	GXR280/320M650	6500	5450	8690	3/6	23000	25000	27000
	GXR280/320M700	7000	5750	9240	3/6	21000	23000	25000

35t Mast Specification:(Pneumatic)

		Max. fork	Overall height		Tilt range	Capacity	
Туре	Model	height	Lowered	Extended	FWD/RWD	Load capacity at 1200mm	
		mm	mm	mm	(°)	35t	
	GXR350M360	3600	4150	5940	6/10	35000	
	GXR350M400	4000	4350	6340	6/10	35000	
	GXR350M430	4300	4500	6640	6/10	35000	
t;	GXR350M450	4500	4600	6840	6/10	35000	
Wide view mast	GXR350M480	4800	4750	7140	6/10	35000	
idevie	GXR350M500	5000	4900	7390	6/10	35000	
3	GXR350M550	5500	5150	7890	3/6	33500	
	GXR350M600	6000	5450	8440	3/6	32000	
	GXR350M650	6500	5700	8940	3/6	30000	
	GXR350M700	7000	6000	9490	3/6	28000	



Features

Transmission	Standard	Options
Pneumatic tyre	•	
Solid tyre		0
Steering system		
Fully hydraulic power steering	•	
Centralized lubrication system (machine)		0
Truck		
Tow pin	•	
Electrostatic discharge chain	•	
Rear-view mirror on right & left mudguards	•	
Operating system		
Integrated joystick	•	
Adjustable steering column	•	
Adjustable armrest	•	
Hydraulic system		
Variable hydraulic pump system	•	
Four-way hydraulic valve		0
Operation proportion control	•	
Cab		
Cabin	•	
Climate control system (air-conditioning and heater) Manual tilting cabin	•	
Electric tilting cabin		
Radio		
Sunshade	•	
USB charging interface	•	
Clothes hanger hook	•	
Reading light	•	
1 x 24V power supply		0
1 x 12V power supply		0
License plate frame		0
Fan	•	
Lifting components		
Duplex mast	•	
Standard lifting height	•	
Optional lifting height		0
Standard fork	•	
Other fork specifications		0
Fork hook on type		0
Hydraulic Fork Positioning	•	
Independently-adjustable fork		0
Built in Sideshift	•	
Other		
Standard color	•	
User defined colour		0

Electrical System	Standard	Options
Operator Presense System (OPS) with buzzer	•	
LCD display screen	•	
Main power switch	•	
Emergency power off switch	•	
Maintenance-free 24V lead acid battery	•	
Reverse buzzer	•	
High decible horn	•	
LED lights (entire vehicle)	•	
2 x Working light on front mudguard	•	
2 x Front working light on top of cabin	•	
2 x Rear working light on top of cabin	•	
2 x Working light on both sides of mast	•	
Reverse sensor	•	
Rearview camera system	•	
Rearview camera system with memory		0
Front & rearview camera system		0
Front & rearview camera system with memory		0
4 directions camera system with single display		0
4 directions camera recording system with single display		0
Rear blue safety light		0
Front and rear blue safety light		0
Three sided blue danger zone light		0
Overspeed alarm		0
Speed limitation		0
Voice reverse alarm		0
Automatic fire suppression system	•	
Automatic fire suppression system for lithium battery pack	•	
Two-way radio		0
Weight indicator in display		0
Flashing warning light (non rotating) with control switch	•	
Tyre pressure monitoring		0
On-board diagnostics system	•	
Water cooling system for lithium battery	•	
Manual Service Disconnect (MSD) switch	•	
High voltage interlock	•	
Insulation protection	•	
Power-on self-test	•	
Energy recovery (braking regeneration)	•	
Vehicle Control Unit (VCU)	•	
Dual charging ports	•	
Turning deceleration		0
Hour meter	•	
Battery charge indicator	•	
Low hydraulic pressure alarm indicator	•	
Hydraulic oil filter warning indicator	•	
Drive mode indicator	•	
Parking brake indicator	•	
Service indicator	•	
In cabin CCTV		0